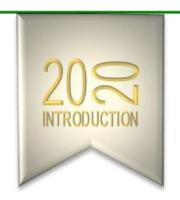


Adagio

WS-No.2D DOUBLE WORKSTATION









SNAP-i PRODUCTS[™]





WS-No.2D DOUBLE WORKSTATION

SNAP-i PRODUCTS™

INTRODUCTION

Introducing the new Adagio double workstation that uses "SNAP-i" joints and an interlocking sequence of components design, which is a new design for the furniture industry. The "SNAP-i" joint applies simple physics principles to join modular furniture parts seamlessly. It eliminates the

need for joint fasteners and other adhesives, resulting in products that are environmentally friendly. The structure frame and support bases can be assembled quickly and easily without any tools (except connection of hardware). It is the first furniture with modular parts made by the new design concept, designed by Space Symphony. This innovative modular furniture design will begin a new chapter in the furniture industry.



The "SNAP – i" joint structure is different from traditional joint types, which use joint fasteners and other adhesives for assembly. Each of the individual parts has slots; parts are mutually clamped when they are snapped into each other.

JOINT TYPE

PRODUCT ADVANTAGES

- ✓ Modular parts, simple part replacement.
- ✓ Saves resources and protects the environment.
- ✓ Easy to handle and transport.
- ✓ Flexible quick and easy to assemble and disassemble without tools, saving time.
- ✓ Assembling is easy enough that anyone can do it.
- ✓ The appearance is simple, elegant with customizable décor panel designs.
- ✓ Long lifetime warranty.
- ✓ Simple and streamlined after sale services.



WS-No.2D DOUBLE WORKSTATION

SNAP-i PRODUCTS™

WORKSTATION OVERALL SIZES

STANDARD SIZES



PRIVACY SCREEN

ACRYLIC PRIVACY SCREEN

Standard Screen



AC-81C

Screen Option



AC82D

*FOR CUSTOM COLOR PLEASE CONTACT US FOR AVAILABILITY

HEIGHT ADJUSTABLE BASE/FIXED BASE

COLUMN BASES





WS-No.2D DOUBLE WORKSTATION

SNAP-i PRODUCTS™

NOTE: COLORS REPRESENTED ON THIS BROCHURE ARE DIGITAL AND INTENDED TO PROVIDE AN OVERVIEW OF OUR FINISH PROGRAM, REFER TO INDIVIDUAL SAMPLES TO VIEW ACTUAL MATERIAL.

INSERT PAGES 11 AND 12 -- INFORMATION OF WORKSTATION CONFIGURATIONS, MATERIAL SPECIE/COLOR, EDGE DETAILS AND DÉCOR PANELS.

INSERT PAGES i3, i4, i5 AND i6 -- INFORMATION OF WORKSTATION ADDER, RETURN AND EXTRA.

NOTE: ANY CONTENTS OF THIS BROCHURE ARE SUBJECT TO CHANGE AT ANY TIME WITHOUT PRIOR NOTICE.

PLEASE REFER TO OUR WEBSITE FOR MOST UPDATED INFORMATION.

We are proud to announce that our **Adagio Double Workstation** has received a Product Innovations award from *BUILDINGS* and *interiors+sources*. The product is a member of an elite group of 33 innovative products showcased in the September/October issue of *BUILDINGS* and the October issue of *interiors+sources*, as well as online at www.BUILDINGS.com and www.interiorsandsources.com.

The BUILDINGS and interiors+sources editorial staffs evaluated submissions in terms of their innovation and contribution to productive workplaces. Adagio Double Workstation received the Grand Prize award in the Furniture/Seating category.







SNAP-i PRODUCTS™

Designed By

Spacesymphony.

info@spacesymphony.net
(650)219-5692

CONTACT US:



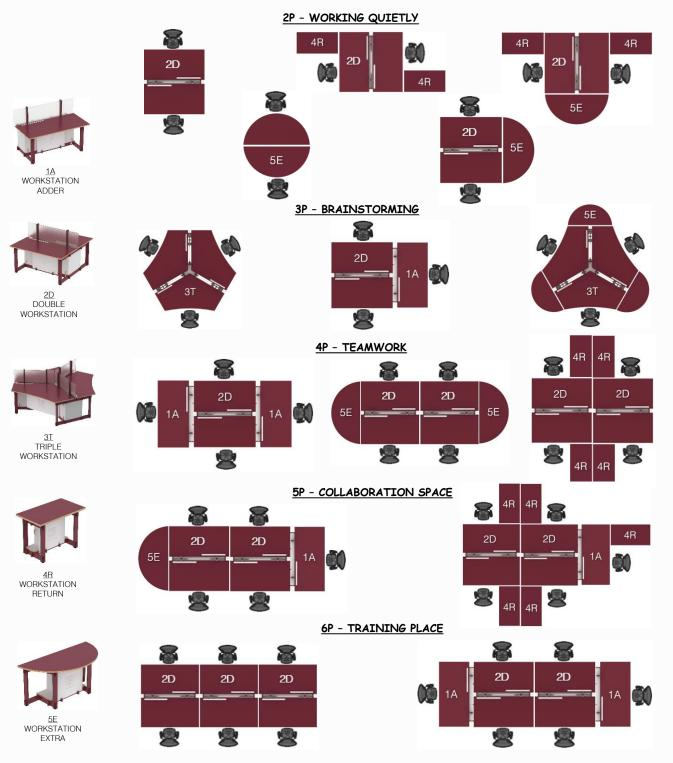
WORKSTATION

SNAP-i PRODUCTS™

ISOMETRIC/PLAN VIEW

FLEXIBLE TO CONFIGURE TO MEET YOUR CHANGING NEEDS

CONFIGURATIONS



NOTE: PICTURED ABOVE ARE COMMON CONFIGURATIONS. WE OFFER MANY ADDITIONAL CONFIGURATIONS THAT WILL BE ABLE TO MEET YOUR NEEDS.




WORKSTATION

SNAP-i PRODUCTS™

MATERIAL SPECIE/COLOR

COMPACT LAMINATED (HPL)/PLYWOOD (PLY)

Plastic Laminated Colors



^{*}FOR CUSTOM COLOR PLEASE CONTACT US FOR AVAILABILITY

WORKSURFACE EDGE DETAILS

REVERSE

EDGE ON

BEVEL

USER

SIDE

ONLY

EDGE DETAILS

EDGE

SIDES

DETAILS

ON BOTH

AND USER



SQUARE EDGES

E10PS

ON ALL TOP **EDGES**





E10PR



E12HMF



SIDE

E12HMO

DÉCOR PANELS

WORKSTATION DÉCOR PANELS

Standard Solid Colors/MDF



SW21B



SL22A



BK22C



Front Décor Panels Standard Design Or Blank



Side Décor Panels Standard Design Or Blank

^{*}FOR CUSTOM DESIGN OR YOUR OWN UNIQUE DESIGN CONTACT US FOR AVAILABILITY



WS-No.1A WORKSTATION ADDER

SNAP-i PRODUCTS™

Adagio COLLECTION



The Adagio Workstation Adder is a add-on unit that increases an existing workspace. It provides a flexible solution for scaling up the size of your workspace. Adding staff to a team or a working group can be easily accommodated by using the Adagio Workstation Adder.



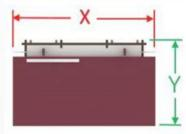
WS-No.1A WORKSTATION ADDER

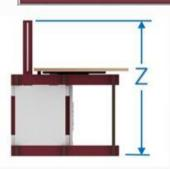
SNAP-i PRODUCTS™

WORKSTATION OVERALL SIZES

STANDARD SIZES







	STANDARD SIZES (X x Y x Z)
DWS1A01	52" x 31-1/4" x 45"
DWS1A02	
DWS1A03	64" x 37-1/4" x 45"
DWS1A04	

*FOR CUSTOM SIZES PLEASE CONTACT US FOR AVAILABILITY



NOTES

INSERT PAGES 11 AND 12 -- INFORMATION OF WORKSTATION CONFIGURATIONS, MATERIAL SPECIE/COLOR, EDGE DETAILS AND DÉCOR PANELS.

INFORMATION OF PRIVACY SCREEN AND COLUMN BASES PLEASE SEE PAGE 3 ON WS-No.2D DOUBLE WORKSTATION BROCHURE.



WS-No.4R WORKSTATION RETURN

SNAP-i PRODUCTS™





USER SIDE

APPROACH SIDE


NOTES

THE DÉCOR PANEL CAN BE ASSEMBLED IN TWO WAYS. WHEN THE RETURN IS AGAINST THE WALL, ASSEMBLE THE DÉCOR PANEL TO FACE THE USER SIDE. WHEN THE RETURN IS FREESTANDING. ASSEMBLE THE DÉCOR PANEL TO FACE APPROACH SIDE.

WORKSTATION OVERALL SIZES

STANDARD SIZES







	STANDARD SIZES (X x Y x Z)
DWS4R01	
DWS4R02	24" X 30" X 29"
DWS4R03	
DWS4R04	
DWS4R05	24" X 36" X 29"
DWS4R06	
DWS4R07	
DWS4R08	24" X 42" X 29"
DWS4R09	
DWS4R10	
DWS4R11	24" X 48" X 29"
DWS4R12	
*FOR CUSTO	OM SIZES PLEASE CONTACT US FOR AVAILABILITY

NOTES

INSERT PAGES 11 AND 12 -- INFORMATION OF WORKSTATION CONFIGURATIONS, MATERIAL SPECIE/COLOR, EDGE DETAILS AND DÉCOR PANELS.

INFORMATION OF COLUMN BASES PLEASE SEE PAGE 3 ON WS-No.2D DOUBLE WORKSTATION BROCHURE.



WS-No.5E WORKSTATION EXTRA

SNAP-i PRODUCTS™





WITH STANDOFF

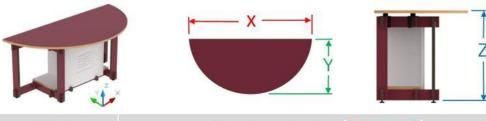
WITH HEIGHT ADJUSTABLE BASE

NOTE:

THE BASE CAN BE DIFFERENT. THE UNIT HEIGHT CAN BE FIXED WITH STANDOFF OR SIT-STAND WITH A HEIGHT ADJUSTABLE BASE.

WORKSTATION OVERALL SIZES

STANDARD SIZES



	STANDARD SIZES (X x Y x Z)
DWS5E01	24" X 52" X 29"
DWS5E02	24 \ 32 \ 29
DWS5E03	30" X 64" X 29"
DWS5E04	30 × 04 × 29
*FOR C	USTOM SIZES PLEASE CONTACT US FOR AVAILABILITY

NOTES:

INSERT PAGES I1 AND I2 -- INFORMATION OF WORKSTATION CONFIGURATIONS, MATERIAL SPECIE/COLOR, EDGE DETAILS AND DÉCOR PANELS.

INFORMATION OF COLUMN BASES PLEASE SEE PAGE 3 ON WS-No.2D DOUBLE WORKSTATION BROCHURE.